01 THREE BAR PATTERN For Day Traders

TABLE OF CONTENTS

- Team
- Background
- Motivation
- Goal
- Solution
- Overview
- Backend Process
- Demo
- Roadblocks



TEAM



David Greenwell



Zhengwei Zhou



Kyle Conte



Anh Nguyen

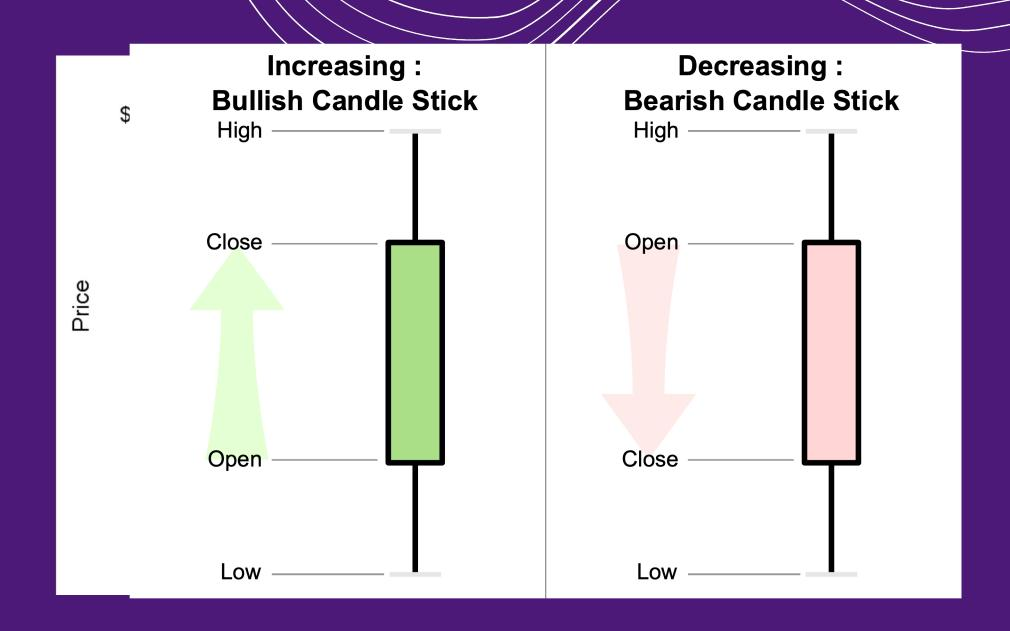


Alfredo Perez

BACKGROUND

Candlestick Graph:

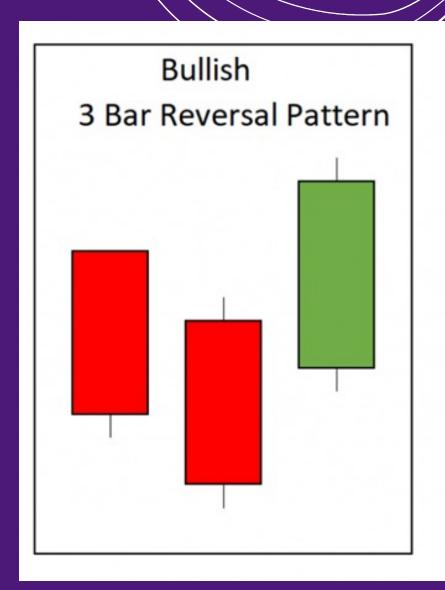
- A graph commonly used in stock market to describe price movements.
- Each Candlestick consists of open, high, low, close data within a certain time frame

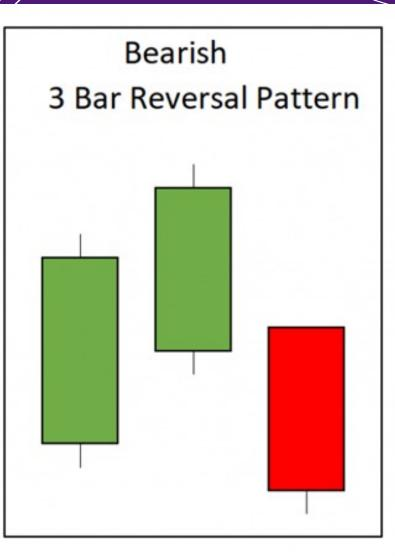


BACKGROUND

Three bar pattern:

• A pattern in candlestick graphs that shows significant turning points in stock market.





MOTIVATION

PROBLEM 1

PROBLEM 2 Three-bar pattern represents a major

Once a potential three-tarping point in the marketn which tely, existing tools and found, day traders analyze and test the best moment of the pattern is desired.

Once a potential three-tarping point in the marketn which tely, existing tools and found, day traders analyzed and the pattern is desired.


The marketn which tely, existing tools and found, day traders analyzed analysis and often require a paid subscription.

This cumbersome process often results in them missing the golden 3-5 minutes window of opportunity.

PROJECT GOAL

To develop a web application that will:

- Help day traders analyze historical trends based on previously identified three bar patterns
- Notify day traders of a three-bar pattern occurring in real time
- Help day traders recognize and analyze the three-bar pattern in real time



OUR SOLUTION THREE BAR PATTERN DETECTION ALGORITHM

Multiple measuring factors

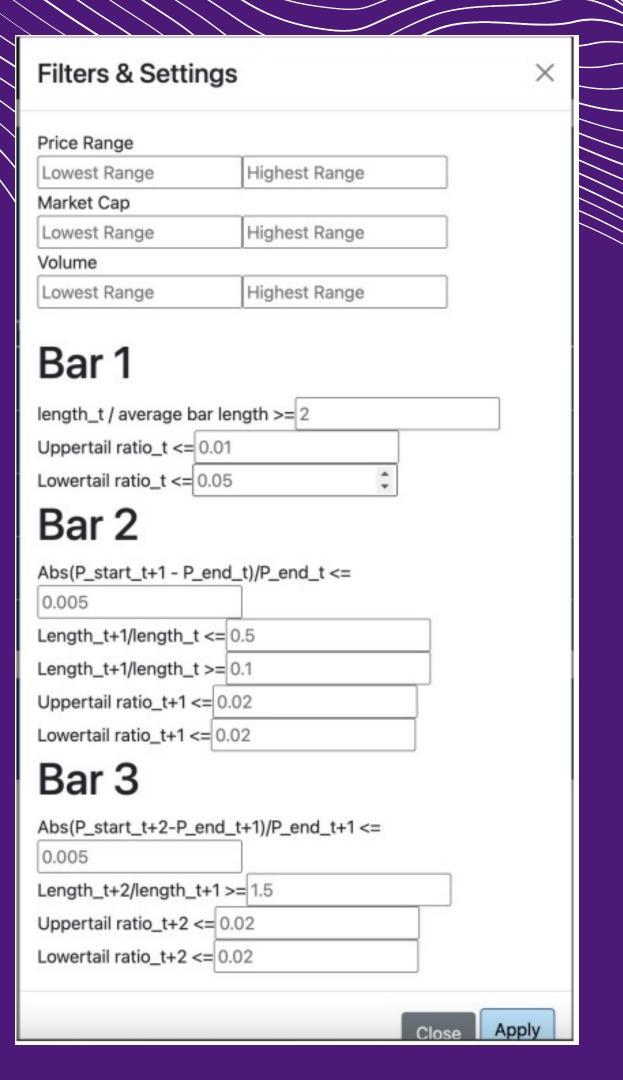
- Average length of previous bars
- Quantity of previous bars
- Upper tail and Lower tail ratio
- Bar color
- Market cap
- Price range
- Volume, etc.

Preprocessing feature

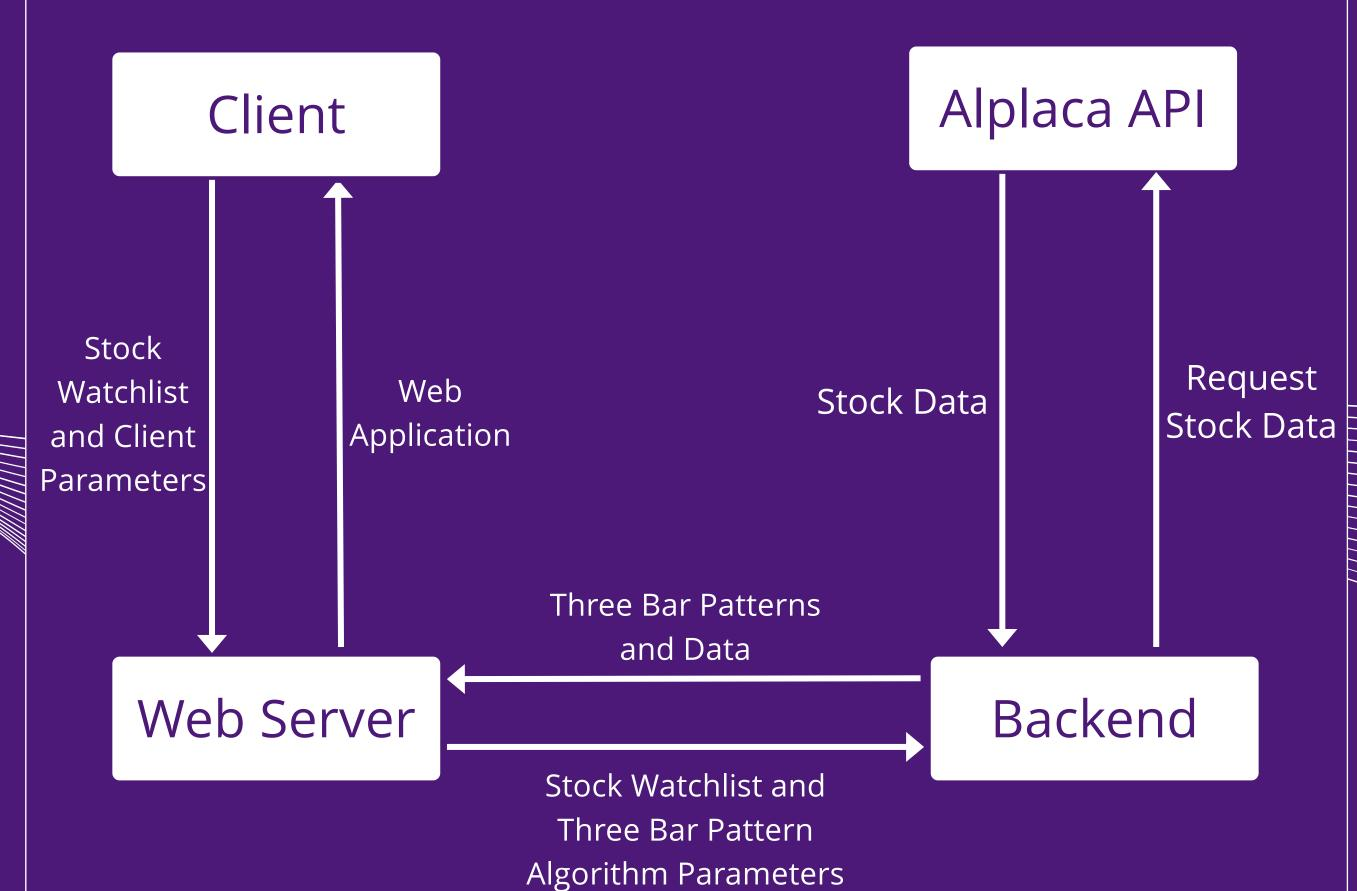
- Remove Unnecessary data
- Eliminate Pre & Post market data
- Fill in blank data spot

OUR SOLUTION THREE BAR PATTERN DETECTION ALGORITHM

- Fully customizable parameters to fit different user needs
- Able to customize each individual bars parameters



OVERVIEW



Three Bar Pattern 2022

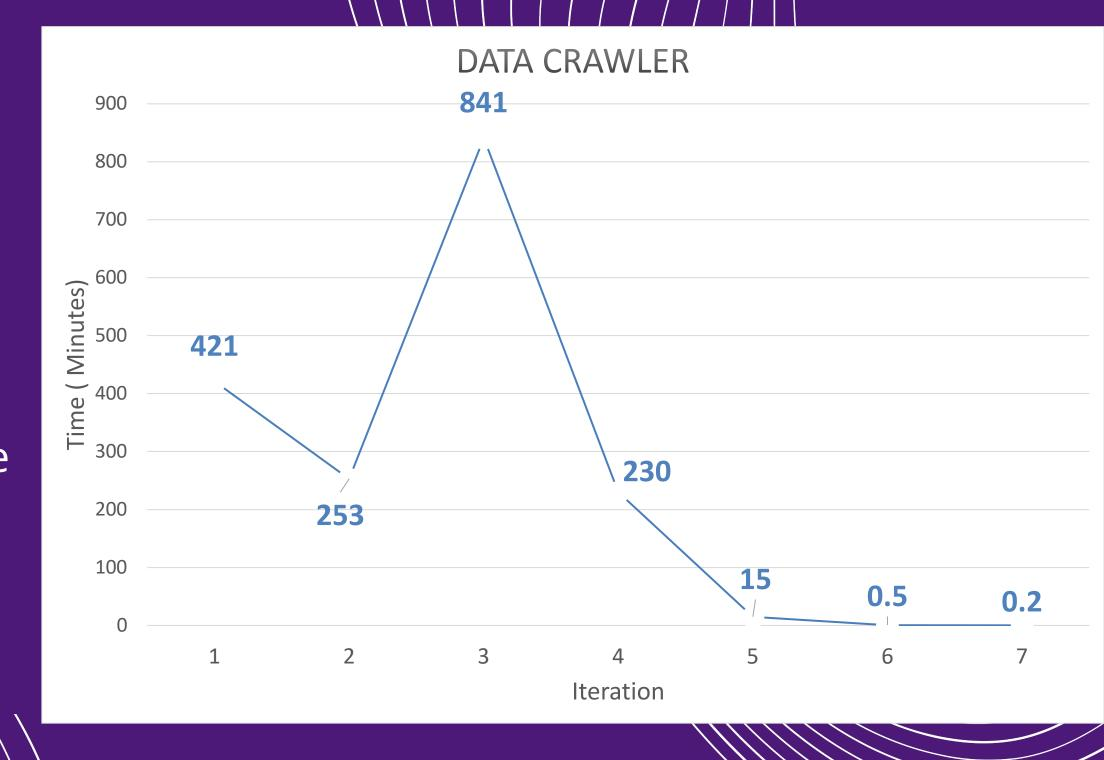
Backend Process

Data Crawler

 Pull the historical and real time stock data including open, high, low, close, volume.

Improvement

- Preprocess data to remove false positives
- Asyncio to enhances
 performance and speed up
 historical and real time analysis



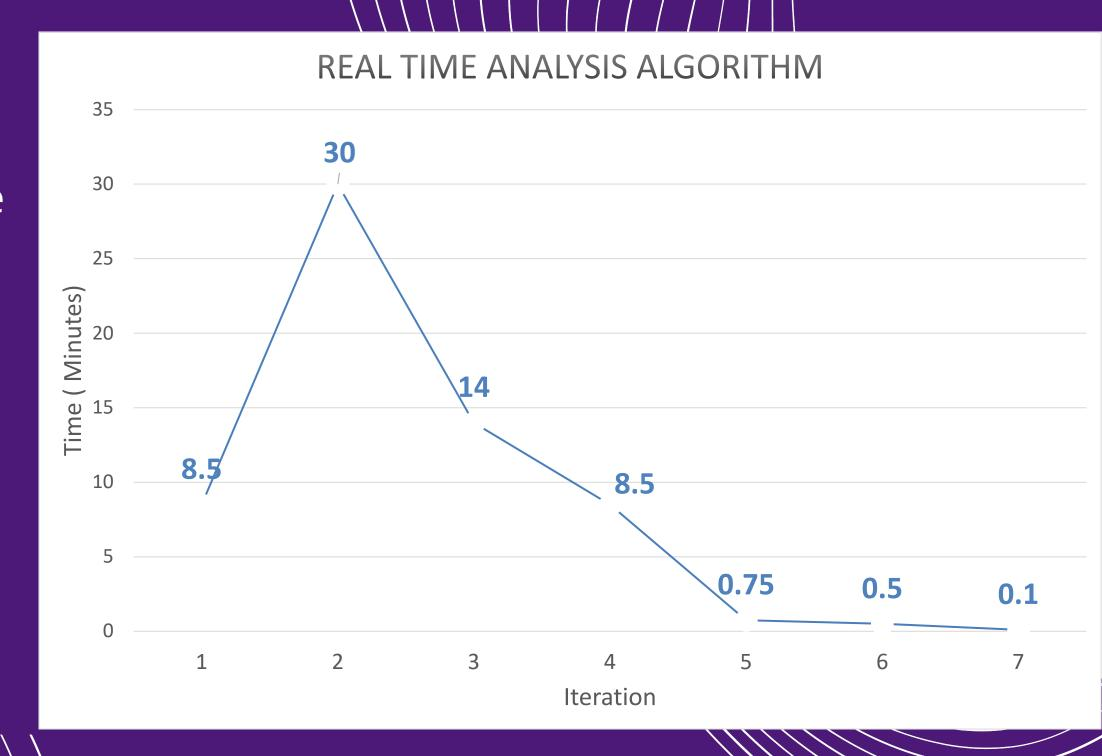
Backend Process

Core Algorithm

• Find three-bars in both real time and historical data based on specified parameters

Improvement

- Applied parallel computing for quicker pattern recognition for real time analysis
- Scalability to track hundreds of stocks concurrently on computers with different specs



DEMO

ROADBLOCKS

PROCESSING SPEED

Problem

- •Real time analysis was not fast enough
- Solution
- Parallel computing and multithreading
- Asyncio to solve starvation

RESOURCE USAGE

Problem

- The algorithm performance was excessive and would use 100% of the local hosts' resources

 Solution
- Different algorithm for historical and live parts

ROADBLOCKS

DATA SOURCE

Problem

- Can not find free and complete stock data source
- Most stock data API can not hold the amount of our requests

Solution

 Alpaca API helped us tremendously

DEPLOYMENT

Problem

- Backend would not work in the AWS environment
- Websocket between backend and web server can not connect

Solution

 A full week of debugging and testing

Three Bar Pattern 2022

THANK YOU!

QUESTIONS?
CLARIFICATIONS? LET US
KNOW!

The project has been an inspiring journey for me by working with the student and faculties form TCU. The students team showed their excellent capability, creativity and enthusiasm in innovation. It also would not be possible for the project to come this far without the help from the faulty advisers, Prof. Ma and Prof. Wei. They offered their extraordinary help to make this project possible. I had great experience working with the whole team and deeply appreciate the efforts made by them. Thanks again for your devotion and wish your all have greater success in research and career. – Dr. Zhang